Using Data Effectively: Student Campus/College vs Course Campus/College



DIVISION OF ENROLLMENT MANAGEMENT



Objectives

- Define Student Campus and College
- Define Course Campus and College
- Understand when to use each type of campus and college



Student Campus vs. Course Campus

Student Campus

- The campus where a student is enrolled
- Each student is enrolled only at one campus in a given semester
- Course Campus
 - The campus where a course is offered
 - A student may take courses at multiple campuses



Student College vs. Course College

- Student College
 - The college associated with the student's primary program
 - Each student has one college
- Course College
 - The college offering a course
 - A student may take courses offered by multiple colleges in a given semester



Student Campus and College can give you a distinct total headcount

Headcount							
Day of Semester Spring 2020, Day Number -22, Activity Date: 12/19/2019							
	, Day Number -22	· · · · · · · · · · · · · · · · · · ·					
	Run on Dec 17, 2	· · · · · · · · · · · · · · · · · · ·					
Spring 2020 Spring 2021							
Student Campus ▼ Day Number -22 ▼ Day Number -22 ▼ Difference ▼ Percent Difference ▼							
ABQ - Albuquerque/Main	17,706	16,190	-1,516	-8.56%			
GA - Gallup	1,112	638	-474	-42.63%			
LA - Los Alamos 276 186 -90 -32.61%							
TA - Taos 358 176 -182 -50.84%							
VA - Valencia 795 295 -500 -62.89%							
TOTAL 20,247 17,485 -2,762 -13.64%							

- From Regstats_StudentCampus_Headcount
- Students are always counted only once
- TOTAL is the total number of students registered at UNM
 - Will not change if you add more fields



Headcount Day of Semester Spring 2020, Day Number -22, Activity Date: 12/19/2019 Spring 2021, Day Number -22, Activity Date: 12/17/2020 Run on Dec 18, 2020 at 09.07.05

	Run on I	Spring 2020	Spring 2021		
Student Campus	▼ Student College	Spring 2020 ▼ Day Number -22 ▼ Da		Difference 🔻	Percent Difference
	ain AP - School of Arch. and Planning	278	283	5	1.80
	AS - College of Arts and Sciences	5,030	4,524	-506	-10.06
	ED - College of Education	1,082	1,043	-39	-3,60
	EN - School of Engineering	1,526	1,409	-117	-7.679
	FA - College of Fine Arts	855	810	-45	-5.269
	GP - Graduate Programs	2,674	2,592	-82	-3.079
	HC - Honors College	2	0	-2	-100.009
	LL - Univ Libraries & Learn Science	33	18	-15	-45.459
	LW - School of Law	305	281	-24	-7.879
	ME - School of Medicine	465	314	-151	-32,479
	MG - Anderson Schools of Manageme	nt 2,235	2,178	-57	-2,559
	ND - Non-Degree Status	688	474	-214	-31.109
	NU - College of Nursing	545	594	49	8.999
	PH - College of Pharmacy	269	249	-20	-7.439
	PO - College of Population Health	64	74	10	15.639
	UC - University College	1,205	1,016	-189	-15.689
	US - University Studies	450	331	-119	-26.449
*Total ABQ - Albuquerque/Main		17,706	16,190	-1,516	-8.569
GA - Gallup	AD - Associate Degree	906	505	-401	-44.269
	CP - Undergrad Certificate Program	98	38	-60	-61.229
	ND - Non-Degree Status	108	95	-13	-12.049
*Total GA - Gallup		1,112	638	-474	-42.63%
LA - Los Alamos	AD - Associate Degree	139	125	-14	-10.079
	CP - Undergrad Certificate Program	1	2	1	100.009
	ND - Non-Degree Status	136	59	-77	-56.629
*Total LA - Los Alamo	_	276	186	-90	-32.619
TA - Taos	AD - Associate Degree	240	94	-146	-60.83
	CP - Undergrad Certificate Program	35	25	-10	-28.57
	ND - Non-Degree Status	83	57	-26	-31.33
*Total TA - Taos		358	176	-182	-50.849
VA - Valencia	AD - Associate Degree	435	243	-192	-44.14
	CP - Undergrad Certificate Program	3	1	-2	-66.67
·····	ND - Non-Degree Status	357	51	-306	-85.71
Total VA - Valencia		795 20,247	295 17,485	-500 -2,762	-62.89 -13.64

Course Campus and College Students may be Duplicated

Headcount by Course Campus Day of Semester Spring 2020, Day Number -22, Activity Date: 12/19/2019 Spring 2021, Day Number -22, Activity Date: 12/17/2020 Run on Dec 17, 2020 at 15.42.12 *Students may be counted in more than one Course Campus, Course College, Department, Subject, and Course Level* *Totals and Sub-Totals on any of these fields may include duplicate students*

Course Campus*	Spring 2020 Day Number -22	Spring 2021 Day Number -22	Difference	Percent Difference
ABQ - Albuquerque/Main	16,032	14,817	-1215	-8.20%
EA - Online & ITV	7,709	7,157	-552	-7.71%
ELA - Los Alamos Bachelors/Graduate	0	12	12	100.00%
EW - Albq Westside (UNM West)	47	49	2	4.08%
GA - Gallup	1,430	1,149	-281	-24.46%
LA - Los Alamos	625	577	-48	-8.32%
TA - Taos	498	422	-76	-18.01%
VA - Valencia	1,271	898	-373	-41.54%
TOTAL*	27,612	25,081	-2531	-10.09%

Headcount

- The count for a single course campus is distinct students
- The TOTAL is not distinct, students can register at more than one campus
- Note the course campus total is 7,596 higher than the actual student count

Day of Semester Spring 2020, Day Number -22, Activity Date: 12/19/2019 Spring 2021, Day Number -22, Activity Date: 12/17/2020 Run on Dec 17, 2020 at 15,06,51

		pring 2021		
Student Campus 🛛 🔻 D	ay Number -22 🔻 Day N	lumber -22 🔻 Diffe	erence 🔻 Perce	nt Difference 🔻
ABQ - Albuquerque/Main	17,706	16,190	-1,516	-8.56%
GA - Gallup	1,112	638	-474	-42.63%
LA - Los Alamos	276	186	-90	-32.61%
TA - Taos	358	176	-182	-50.84%
VA - Valencia	795	295	-500	-62.89%
TOTAL	20,247	17,485	-2,762	-13.64%



How do we decide which we need?

- Does this question relate to course registration?
 - If yes, use the Regstats_CourseCampus_Headcount
 - If no, use the Regstats_StudentCampus_Headcount



Example:

How many students are enrolled in an Early Childhood Multicultural Education (ECME) major at each campus?

Which report do we use?

Answer: Student Campus

- Can we add up the campus counts to get a total headcount of students in this major?
- Answer: Yes, because each student can only be enrolled at one campus

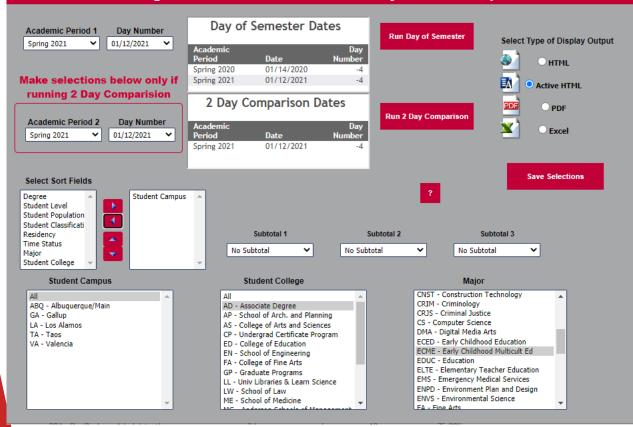




ENROLLMENT MANAGEMENT REPORTING TEAM

Questions should be directed to emrt@unm.edu

Registration Statistics - Head Count by Student Campus





Headcount Day of Semester Spring 2020, Day Number -4, Activity Date: 01/14/2020 Spring 2021, Day Number -4, Activity Date: 01/12/2021 Run on Jan 12, 2021 at 14,35,11

Spring 2020 Spring 2021						
Student Campus	Day Number -4	Day Number	-4 🔻 Diff	erence 🔻 Percen	t Difference 🔻	
GA - Gallup		45	20	-25	-55.56%	
LA - Los Alamos		0	1	1	.00%	
TA - Taos		21	22	1	4.76%	
VA - Valencia		33	21	-12	-36.36%	
TOTAL		99	64	-35	-35.35%	

Example:

How many students enrolled at ABQ campus are taking courses at each branch campus?

Which report do we use?

Answer: Course Campus

- Can we add up the campus counts to get a total headcount of ABQ students taking courses at branch campuses?
- Answer: No, some students may be taking courses at more than one branch campus

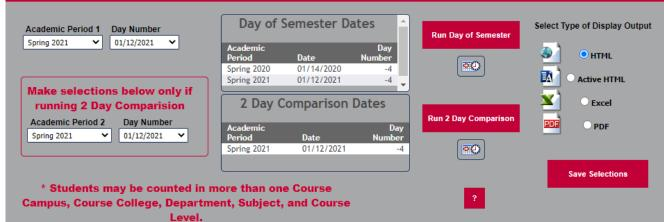




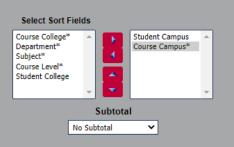
ENROLLMENT MANAGEMENT REPORTING TEAM

Questions should be directed to emrt@unm.edu

Registration Statistics - Headcount by Course College



Totals and Sub-Totals on any of these fields may include duplicate students, therefore we recommend selecting no more than one or two sort fields per report.*



Course Campus
All
ABQ - Albuquerque/Main
EA - Online & ITV
ELA - Los Alamos Bachelors/Gra
ET - Taos Bachelors/Graduate
EW - Albq Westside (UNM West)
GA - Gallup
LA - Los Alamos
TA - Taos
TAQ - Taos/Questa
MA Malanaia

Course College	
All	*
AD - Associate Degree	
AP - School of Arch. and Planning	
AS - College of Arts and Sciences	
ED - College of Education	
EN - School of Engineering	
FA - College of Fine Arts	
ME - School of Medicine	
MG - Anderson Schools of Management	
NU - College of Nursing	
PO - College of Population Health	
UC - University College	<u> </u>

Headcount by Course Campus Day of Semester Spring 2020, Day Number -4, Activity Date: 0 Spring 2021, Day Number -4, Activity Date: 01/12/2021 Run on Jan 12, 2021 at 14.44.30 *Students may be counted in more than one Course Campus, Course College, Department, Subject, and Course Level* *Totals and Sub-Totals on any of these fields may include duplicate students*

		Spring 2020	Spring 2021		
Student Campus	Course Campus*	Day Number -4	Day Number -4	Difference	Percent Difference
ABQ - Albuquerque/Main	ELA - Los Alamos Bachelors/Graduate	0	12	12	100.00%
	GA - Gallup	354	610	256	41.97%
	LA - Los Alamos	330	471	141	29.94%
	TA - Taos	157	312	155	49.68%
	VA - Valencia	519	687	168	24.45%
GA - Gallup	GA - Gallup	1,343	975	-368	-37.74%
	LA - Los Alamos	21	14	-7	-50.00%
	TA - Taos	10	14	4	28.57%
	VA - Valencia	40	50	10	20.00%
LA - Los Alamos	GA - Gallup	7	21	14	66.67%
	LA - Los Alamos	423	286	-137	-47.90%
	TA - Taos	2	14	12	85.71%
	VA - Valencia	3	14	11	78.57%
TA - Taos	GA - Gallup	13	7	-6	-85.71%
	LA - Los Alamos	34	10	-24	-240.00%
	TA - Taos	497	333	-164	-49.25%
	VA - Valencia	24	11	-13	-118.18%
VA - Valencia	GA - Gallup	33	27	-6	-22.22%
	LA - Los Alamos	13	10	-3	-30.00%
	TA - Taos	25	12	-13	-108.33%
	VA - Valencia	1,115	524	-591	-112.79%
TOTAL*		4,963	4,414	-549	-12.44%



Example:

How many students enrolled at ABQ campus are taking courses at <u>any</u> branch campus?

- Which report do we use?
- Answer: Course Campus
- Can we add up the counts to get total students in Engineering courses?
- Answer: Only if we put Course College as a sort field, but no others.





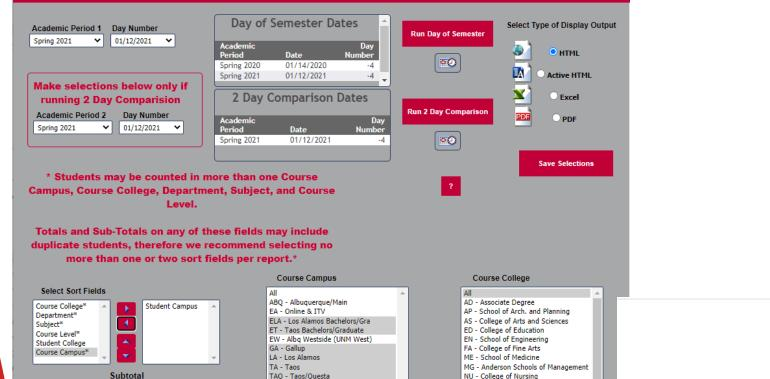
Questions should be directed to emrt@unm.edu

PO - College of Population Health

UC - University College

Registration Statistics - Headcount by Course College

VA - Valencia



Headcount by Course Campus

Day of Semester Spring 2020, Day Number -4, Activity Date: 01/14/2020 Spring 2021, Day Number -4, Activity Date: 01/12/2021 Run on Jan 12, 2021 at 14.47.43

Students may be counted in more than one Course Campus, Course College, Department, Subject, and Course Level *Totals and Sub-Totals on any of these fields may include duplicate students*

Student Campus	Spring 2020 Day Number -4	Spring 2021 Day Number -4	Difference	Percent Difference
ABQ - Albuquerque/Main	1,218	1,784	566	31.73%
GA - Gallup	1,348	986	-362	-36.71%
LA - Los Alamos	428	292	-136	-46.58%
TA - Taos	503	337	-166	-49.26%
VA - Valencia	1,125	528	-597	-113.07%
TOTAL*	4,622	3,927	-695	-17.70%



 \mathbf{v}

No Subtotal

Example: What information can I find about Engineering courses for each campus?

Which report do we use?

Answer: Course Campus

- How do we get an unduplicated total headcount of ABQ students taking courses at branch campuses?
- Answer: We filter on Branch Campuses but choose only Student Campus for report



General Tips

- Limit the number of sort fields
- Don't try to answer multiple questions with the same report if you are using course fields



Student Campus/College and Course Campus/College on other reports

- In most reports these are specifically labeled.
 - Example: Class List Guided Adhoc
 - Be aware of which you are looking at!
- If you are using any course related information with your student information, be wary of duplicate student values when aggregating.





Contact us at <u>EMRT@unm.edu</u>

Additional information on MyReports, including FAQs and information on requesting access: <u>http://myreportsinfo.unm.edu/emrt/index.html</u>

